



Content

Generate Vendor Login 2

Working on National Portal

Multi-State Registration

Edit Profile



भारत सरकार Government of India नवीन और नवीकरणीय ऊर्जा मंत्रालय Ministry of New And Renewable Energy

PM - SURYA GHAR: MUFT BIJLI YOJANA

National Portal




What is New DISCOM information▼ Financing Options Knowledge Centre Contact Us 🚽 Login 🔻



All Vendors are requested to send their videos/lectures, audio visual training material or animated films etc for training on solar rooftop system to hrd[dot]mnre123[at]gmail[dot]com

Quick Links





Registered Vendors





Other Details

National Call Centre HAVE A QUERY?

Gallery

Stepwise Procedure

Step:6

Once you get the

Launch of National Portal https://pmsuryaghar.gov.in



in

Call our National Call



Generate Vendor Login

LOGIN CREDENTIALS

Process For: Creating User Login ID for Vendor on the National Portal

Go Vendor Login To on www.pmsuryaghar.gov.in



Open Update Vendor Credentials and verify PAN No.



Verify Vendor PAN & Email

Verify email ID to create Vendor Login User Email ID and Password at National **Portal**



Set Login Username and Password

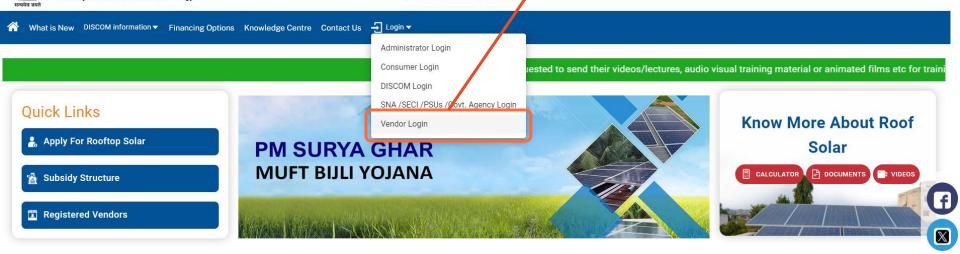


PAGE 1:

LOGIN CREDENTIALS

भारत सरकार Government of India नवीन और नवीकरणीय ऊर्जा मंत्रालय Ministry of New And Renewable Energy PM - SURYA GHAR: MUFT BUJLI YOJANA
National Portal

National Portal



Other Details





Stepwise Procedure

Step: 2

- Login with Consumer Number &
 Mobile Number
- Apply for the Rooftop Solar as per the form



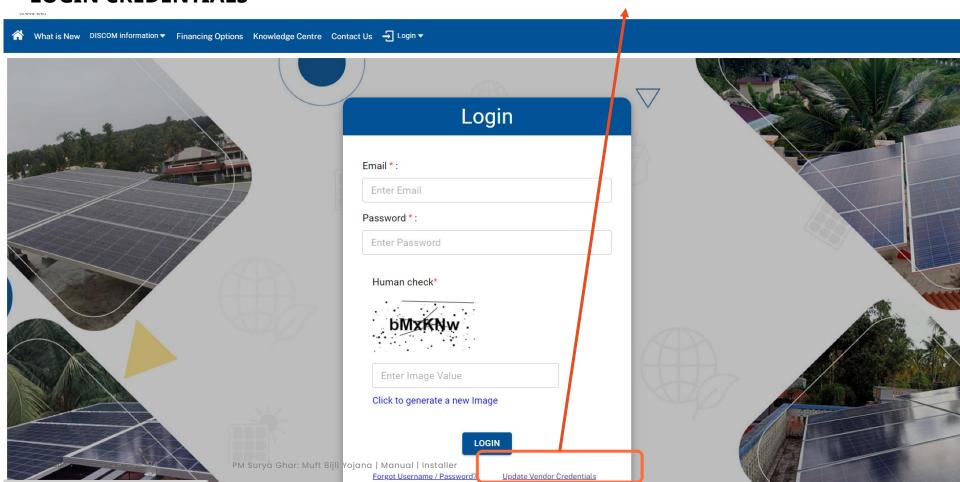
in

Click on Vendor Login to Login and Update the

Username and Password for operating the PMSG

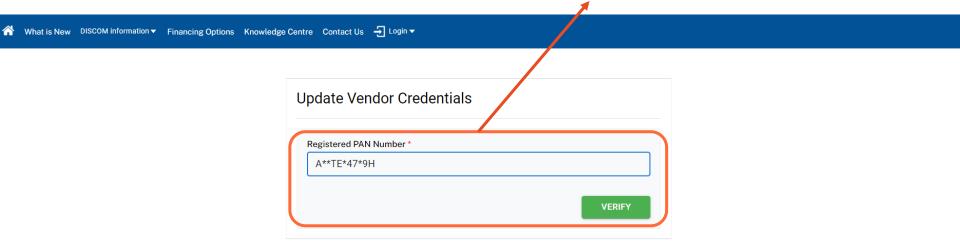
STEP 1: LOGIN CREDENTIALS

Click on **Update Vendor Credential** to and Enter the PAN No. to verify the email ID



STEP 2: LOGIN CREDENTIALS

Enter the **Registered PAN Number** of the Vendor. to verify the email ID by clicking on Verify





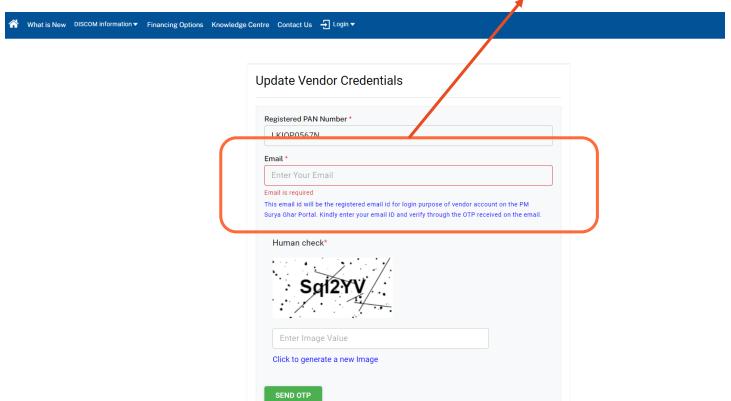
Page 8

PM Surya Ghar: Muft Bijli Yojana | Manual | Installer

STEP 2:

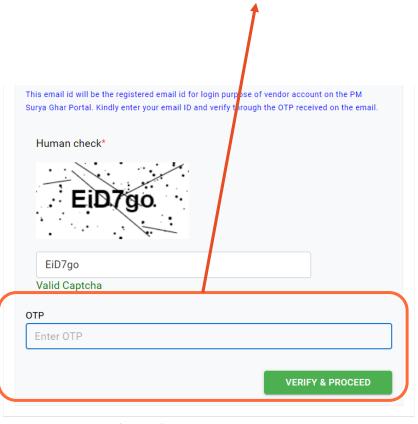
LOGIN CREDENTIALS

Enter the **Email ID** & **Click** on **Send OTP** to verify the OTP received on the email ID. You can use the same email as the registered email ID for Login Purpose as well.



STEP 3: LOGIN CREDENTIALS

Enter the **Email ID** & **Click** on **Send OTP** to verify the OTP received on the email ID. You can use the same email displayed or change the email ID as once the OTP is verified this email ID will be the registered email ID for **Login and further communication Purpose**



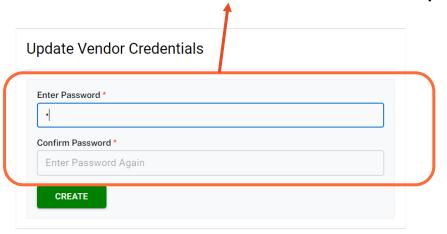


STEP 3:

LOGIN CREDENTIALS

Enter the Password and Click on Submit.

Note: The password must contain atleast one Uppercase letter, one lowercase letter, one number and one Special Character (!@#\$%^&*)







Working on National Portal

- Solar Installation Details
- Apply Online from Vendor Login
- Submit Solar Installation

PAGE 2: **LOGIN**

Enter the Registered Email ID and Password and click on Login.

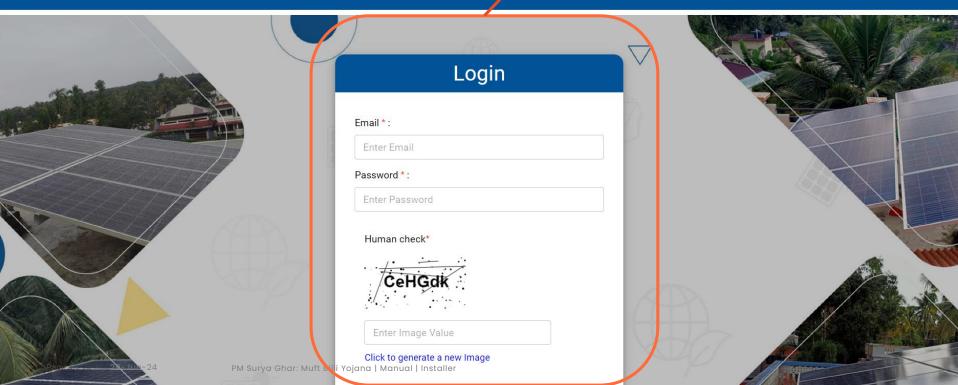


भारत सरकार Government of India नवीन और नवीकरणीय ऊर्जा मंत्रालय Ministry of New And Renewable Energy

PM - SURYA GHAR: MUFT BL/LI YOJANA

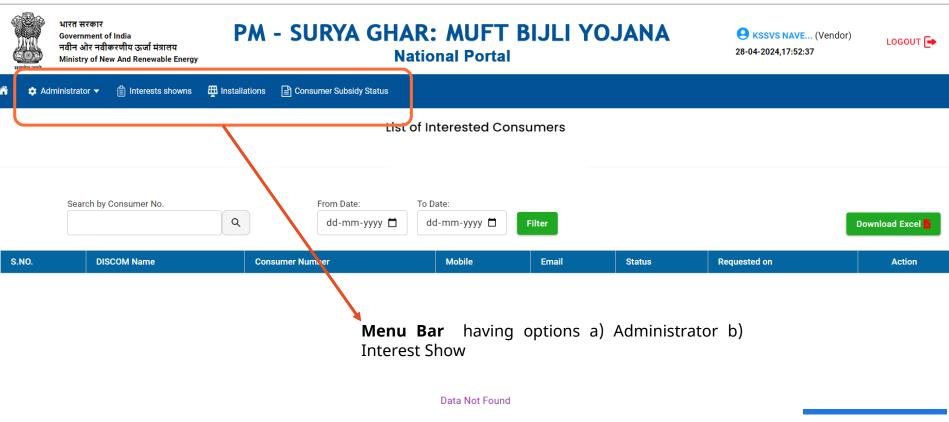
National Portal

Mhat is New DISCOM information ▼ Financing Options Knowledge Centre Contact Us 🚽 Login ▼



PAGE 3:

VIEW LIST OF INTEREST CONSUMERS



PAGE 4:

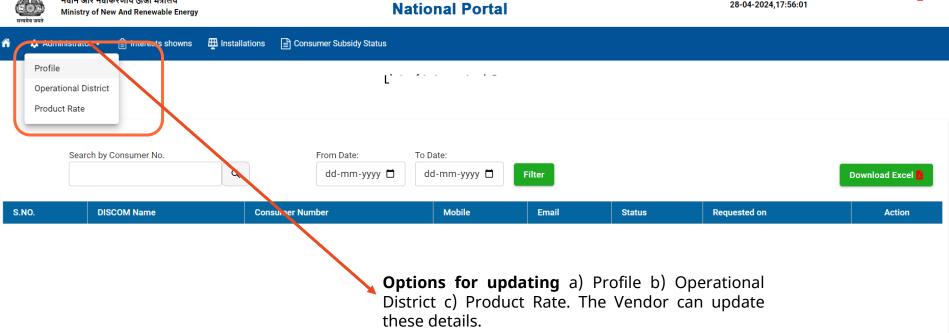
UPDATE PROFILE, DISTRICT & RATES



PM - SURYA GHAR: MUFT BIJLI YOJANA

SKSSVS NAVE... (Vendor) 28-04-2024,17:56:01

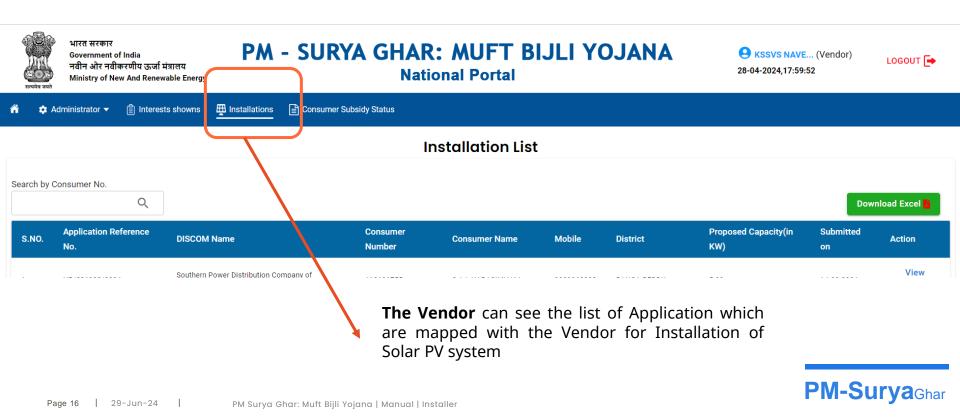
LOGOUT 🗪





PAGE 5:

VIEW LIST OF APPLICATIONS UNDER SOLAR INSTALLATION



PAGE 6:

VIEW TRACKING OF PROJECT STATUS

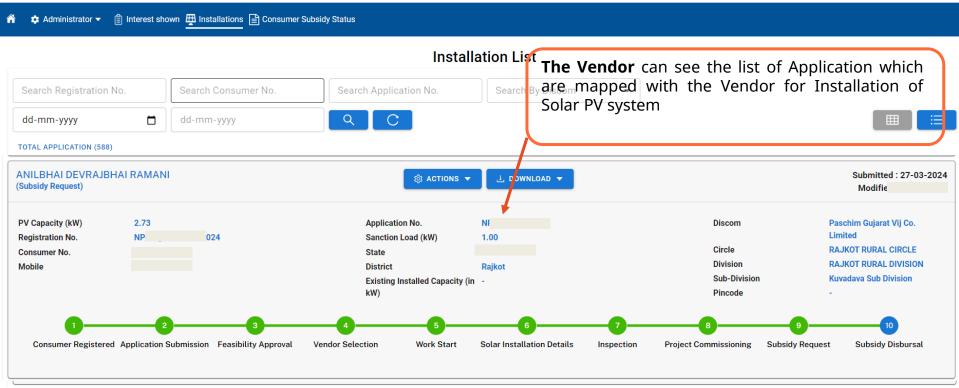


भारत सरकार Government of India नवीन और नवीकरणीय दर्जा मंत्रालय Ministry of New And Renewable Energy

PM - SURYA GHAR: MUFT BIJLI YOJANA **National Portal**







PAGE 7:

UPLOAD AGREEMENT

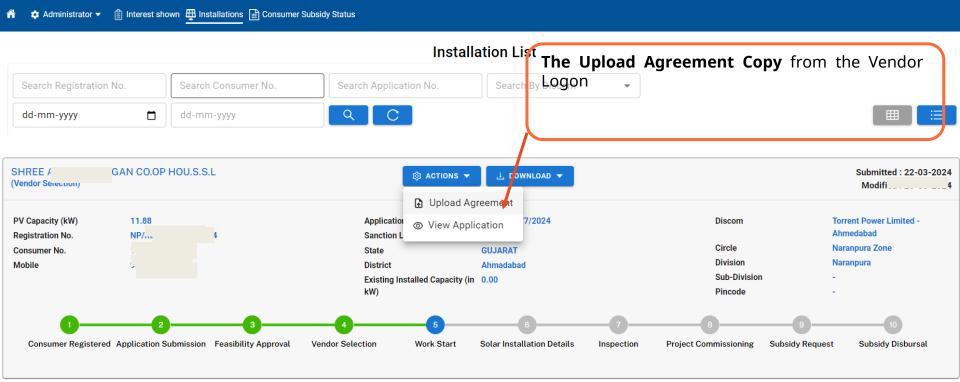


भारत सरकार Government of India नवीन और नवीकरणीय ऊर्जा मंत्रालय Ministry of New And Renewable Energy

PM - SURYA GHAR: MUFT BIJLI YOJANA **National Portal**







PAGE 8:

VIEW APPLICATION DETAILS

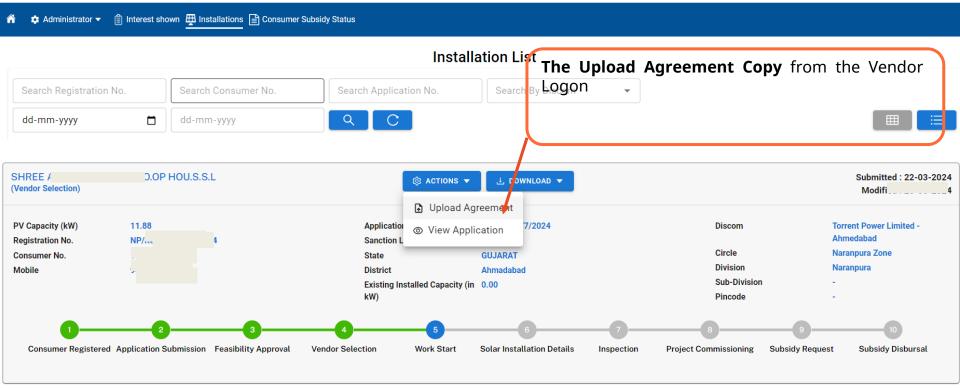


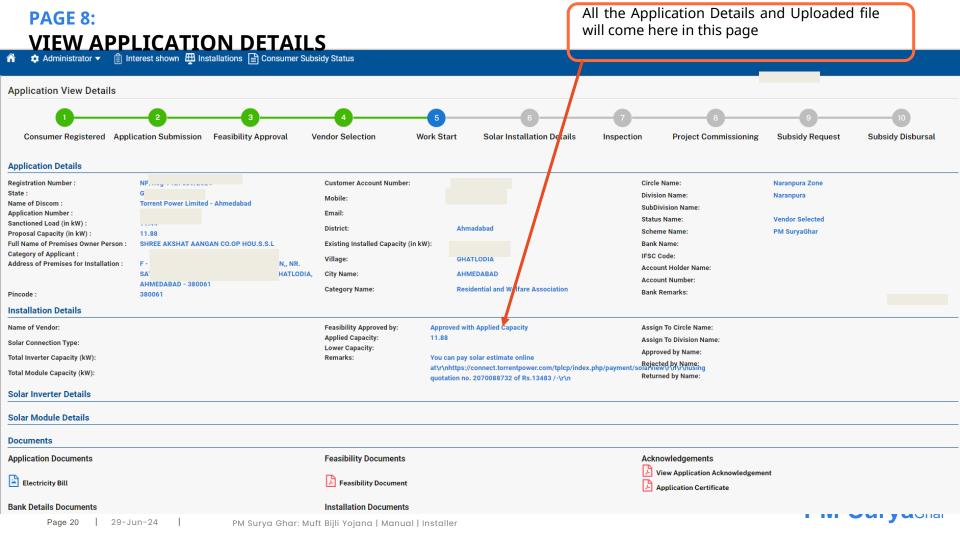
भारत सरकार Government of India नवीन और नवीकरणीय ऊर्जा मंत्रालय Ministry of New And Renewable Energy

PM - SURYA GHAR: MUFT BIJLI YOJANA **National Portal**









All the Application Details and Uploaded file PAGE 9A: will come here in this page DISCOM DATA UPDATE IN APPLICATION FORM Refresh and Recall the Consumer details on Interest shown Installations Consumer Subsidy Status Apply Online real time from DisCom. Apply for Rooftop Solar Installation The details that can be **Current Status** update like Name, Circle, Division, Sub-Consumer Registered Application Details Upload Documents division. Contract Load. Address **Application Submission Details of Applicant** Refresh Consumer data from Discom Name as per Electricity Bill Feasibility Approval Address of Premises for Installation* ISHVKARMAnull **Vendor Selection** Address Line 2: Village: City: District *: Work Start State: PIN Code *: Did any CSC VLE help you in filling Enter CSC VLE ID: the application ?* Solar Installation Details



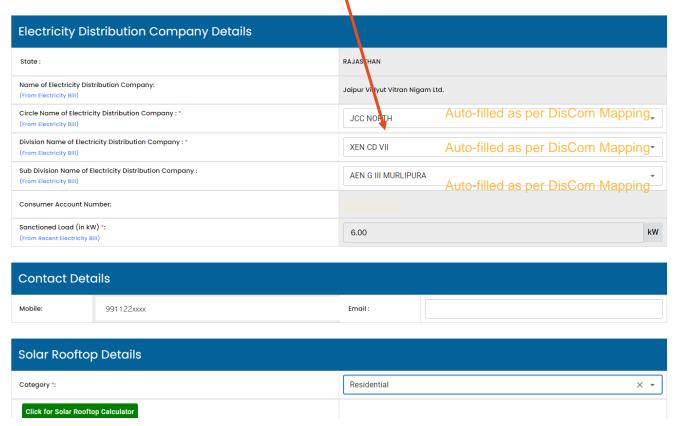
Electricity Distribution Company Details

PAGE 9B:

APPLICATION SUBMISSION

All the Application Details and Uploaded file will come here in this page



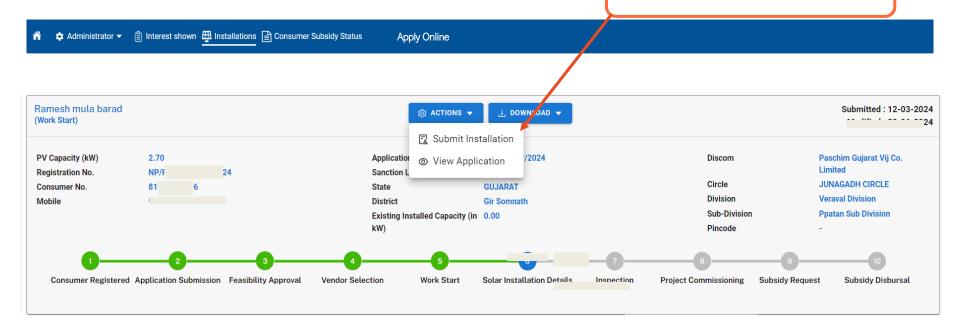




PAGE 10A:

SUBMIT SOLAR INSTALLATION

Submit Solar Installation Details

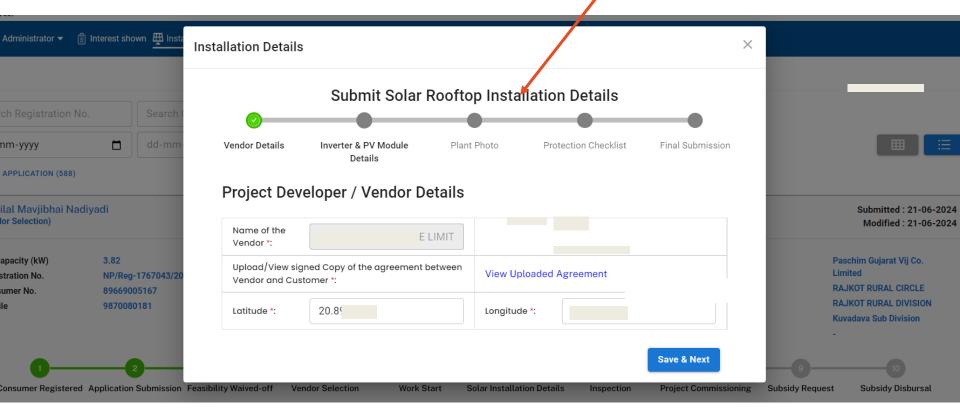




PAGE 10B:

SUBMIT SOLAR INSTALLATION

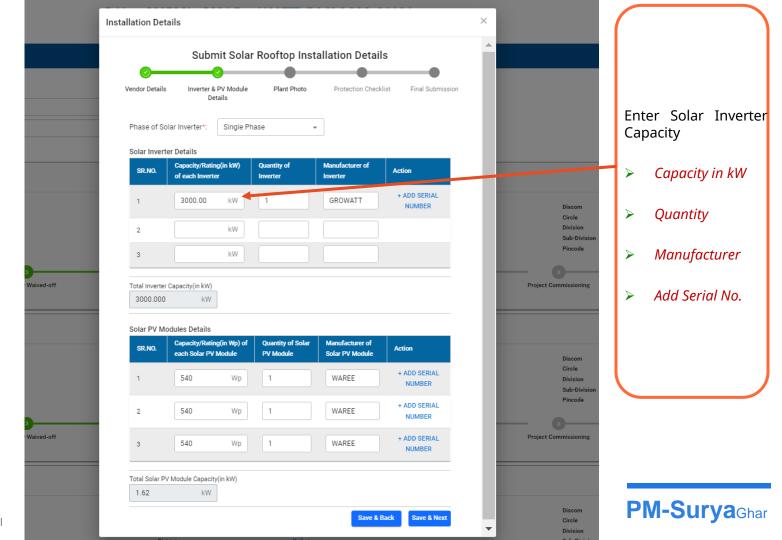
Enter Latitude and Longitude





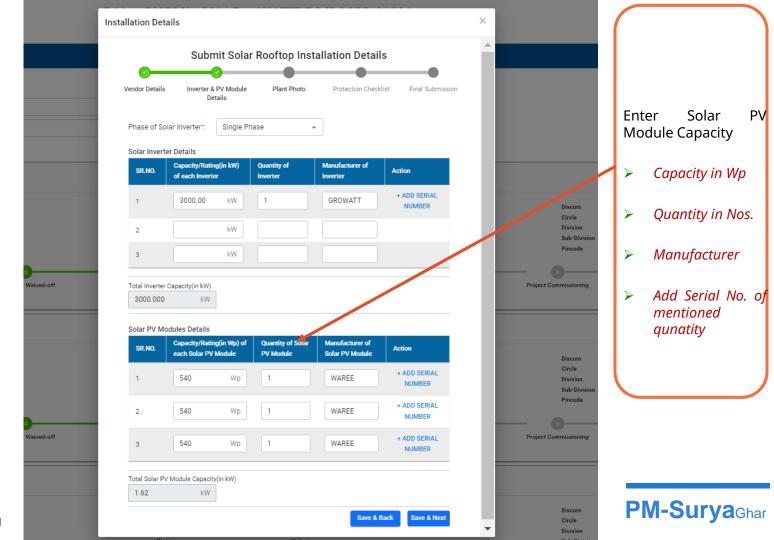
PAGE 10C:

SUBMIT SOLAR INSTALLATION



PAGE 10E: SUBMIT S

SUBMIT SOLAR INSTALLATION





Registration Process for Multi-State

NATIONAL & MULTI-STATE

Process For: Creating User Login ID for Vendor on the National Portal

Go To Vendor Login on www.pmsuryaghar.gov.in & Click Vendor Registration



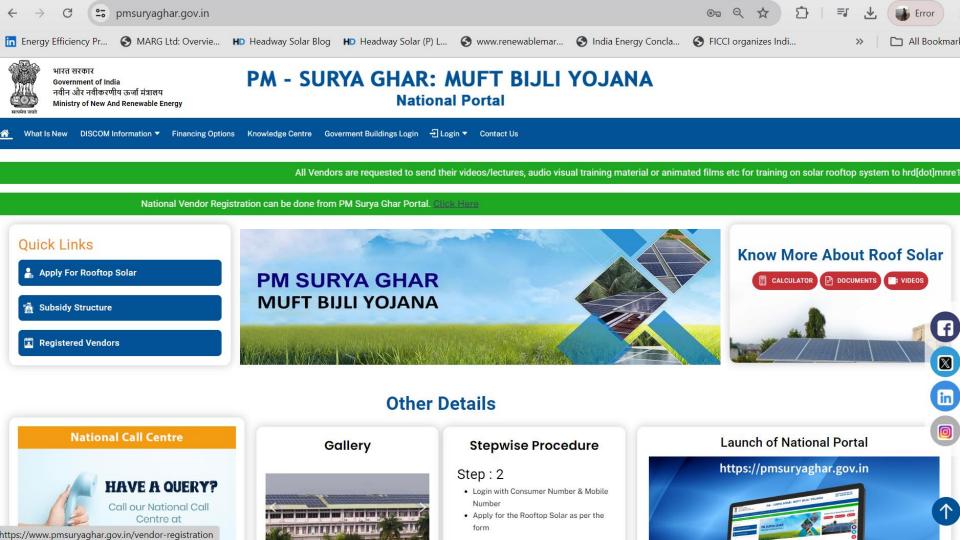
Submit **Registration** at National Portal for a) **National** b) **Multi-state Vendor**



Submit of **BG** at RECL, Gurgaon and get empanelment at **National Portal**



BG Submission



STEP 1:

GO TO VENDOR REGISTRATION

Click on National Vendor Registration to register as a National and Multi-state Vendor under the PM Surya Ghar: MBY National Portal. Enter URL: https://www.pmsuryaghar.gov.in/.



PM - SURYA GHAR: MUFT BIJLI YOJANA



Other Details

National Call Centre

Gallery

Stepwise Procedure

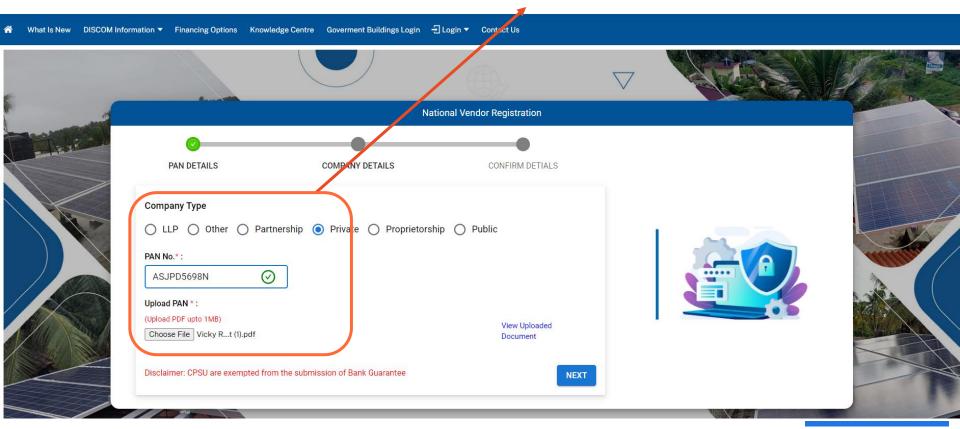
Launch of National Portal

in

STEP 2.1:

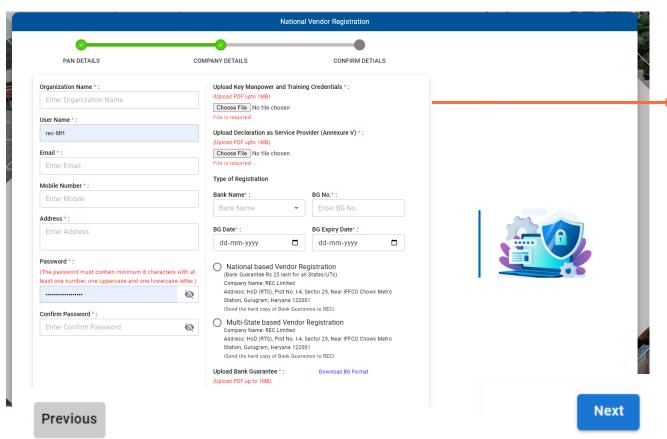
REGISTRATION - PAN DETAILS

Click on Registration and Enter the a) Company Type b) PAN No. c) Upload copy of PAN



STEP 2.2:

REGISTRATION - COMPANY DETAILS



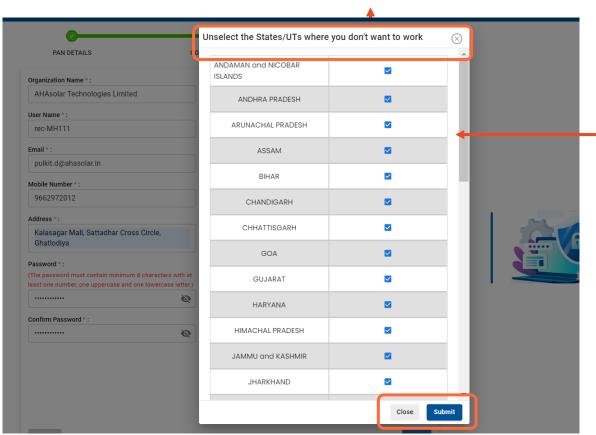
Enter:

- 1. Organization Name
- 2. Email, Mobile, Address & Password
- 3. Upload Documents
- 4. Select Type of Registration
- National Vendor (Rs. 25 Lacs)
- Multi-state Vendor (Rs. 2.5 Lacs/ state upto max. Rs. 25 Lacs
- **5. Enter BG** details based on Registration Type
- 6. Click on "Next" button.

PM-SuryaGhar

STEP 2.3:

REGISTRATION – NATIONAL VENDOR



Enter Details of **Applicant**

To Register as National Vendor,

- 1. Click on **National Vendor** to open a Pop-up
- 2. **Unselect** the states where you don't want to work
- 3. Click on "Submit"
- 4. **Upload** BG as per the Format and Send it to RECL

PM-Surya_{Ghar}

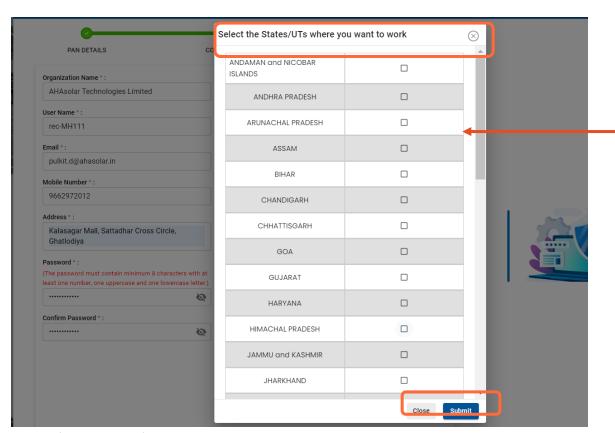
Page 33

29-Jun-24

PM Surya Ghar: Muft Bijli Yojana | Vendor | National & Multi-state Vendor

STEP 2.3:

REGISTRATION – MULTI-STATE VENDOR



Enter Details of **Applicant**

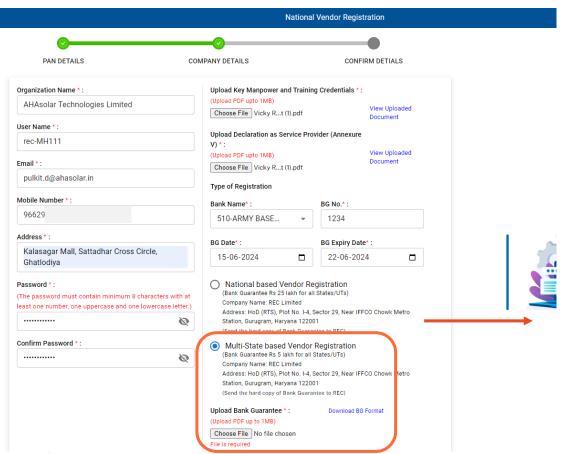
To Register as Multi-state Vendor,

- 1. Click on **Mult-State Vendor** to open a Pop-up
- 2. **Select** the states where you don't want to work
- 3. **Upload** BG as per the Format and Send it to RECL
- 4. **BG** is Rs. 2.5 Lacs per state upto maximum Rs. 25 Lacs.
- 5. Click on "Submit"

PM-SuryaGhar

STEP 2.4:

REGISTRATION - UPLOAD BG



Upload the Bank Guarantee as per the Format given at Download

- National Vendor: Rs. 25 Lacs
- 2. Multi-state Vendor: Rs. 2.5 Lacs./ state with maximum Rs. 25 Lacs.
- 3. Post the Copy of BG:
 Address: HoD (RTS), Plot
 No. I-4, Sector 29, Near
 IFFCO Chowk Metro
 Station, Gurugram,
 Haryana 122001
 (Send the hard copy of
 Bank Guarantee to REC)



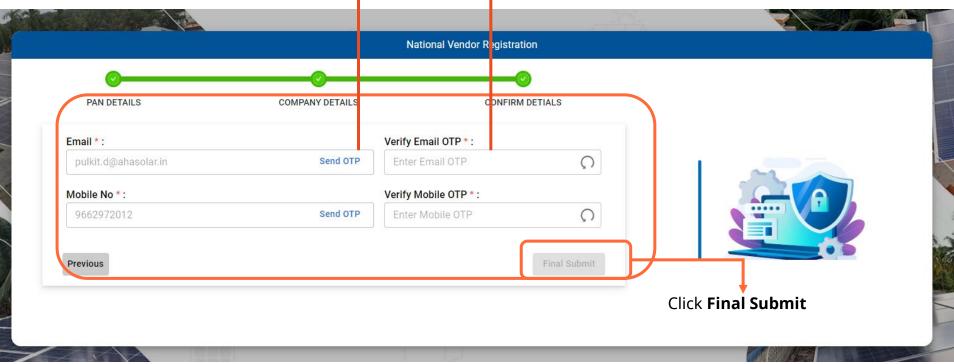
STEP 2.4:

REGISTRATION - VERIFY EMAIL & MOBILE

Verify OTP on Email & Mobile No.

Upon verification Click on Final Submit.

Once the **BG** is received at **REC**, REC will approve the Vendor thereafter Vendor can use the Username and Password to operate on National Portal





Vendor Profile Update

VENDOR PROFILE UPDATE (1/3)

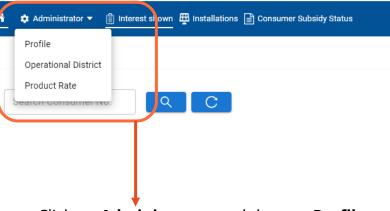


PM - SURYA GHAR: MUFT BIJLI YOJANA

List of Interested Consumers



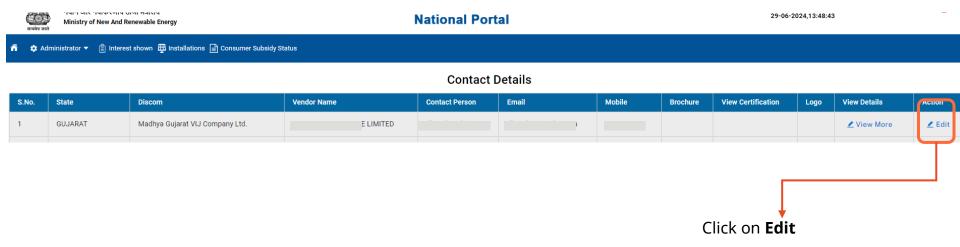
National Portal



Click on **Administrator** and then on **Profile**

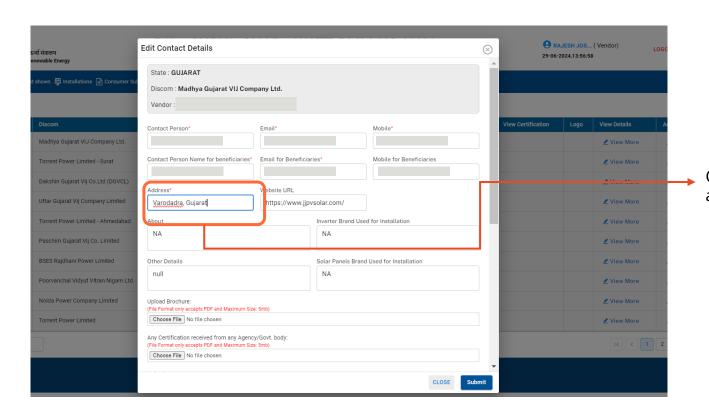


VENDOR PROFILE UPDATE (3/3)





VENDOR PROFILE UPDATE (3/3)



Click on **Address** and **Update**



